SH

WA

SPLASH IN CAR
2139 LEONARDTOWN
874 POINT LOOKOUT ROAD
ONARDTOWN, MD 20650
IE WILLS GROUP

- HINGE SIDE OF DOORS AT PERPENDICULAR WALLS TO HAVE 3" STUD SECTION U.N.O
- WOOD BLOCKING TO BE PROVIDED AT SHELVING, CASEWORK, RAILINGS, LIGHT FIXTURE, COUNTERTOP,

12" MIN PUSH SIDE

18" MIN PULL SIDE

 ALL INTERIOR DIMENSIONS ARE TO/FROM FACE OF STUD / MASONRY. ALL EXTERIOR DIMENSIONS ARE TO/FROM FACE OF GRID/FOUNDATION. DIMENSIONS MARKED 'CLEAR' OR 'CLR' ARE FROM FACE OF FINISH TO FACE OF FINISH AND SHALL BE MAINTAINED AND CANNOT BE FIELD ADJUSTED WITHOUT PRIOR APPROVAL

ALIGN FURRED WALLS AND STUD WALL FINISH FACE TYPICAL. U.N.O.

SHEET OF DRAWINGS, GAPS IN THE SEQUENCING WILL OCCUR.

- ADA RESTROOMS MUST COMPLY WITH ADA WATER CLOSET MEASUREMENTS ON SHEET A-411
- SEE CODE PLAN FOR SOUND WALL LOCATIONS

 MIN CLEARANCE REQUIRED ON LATCH SIDE OF DOORS SHALL CONFORM TO ADA REQUIREMENTS

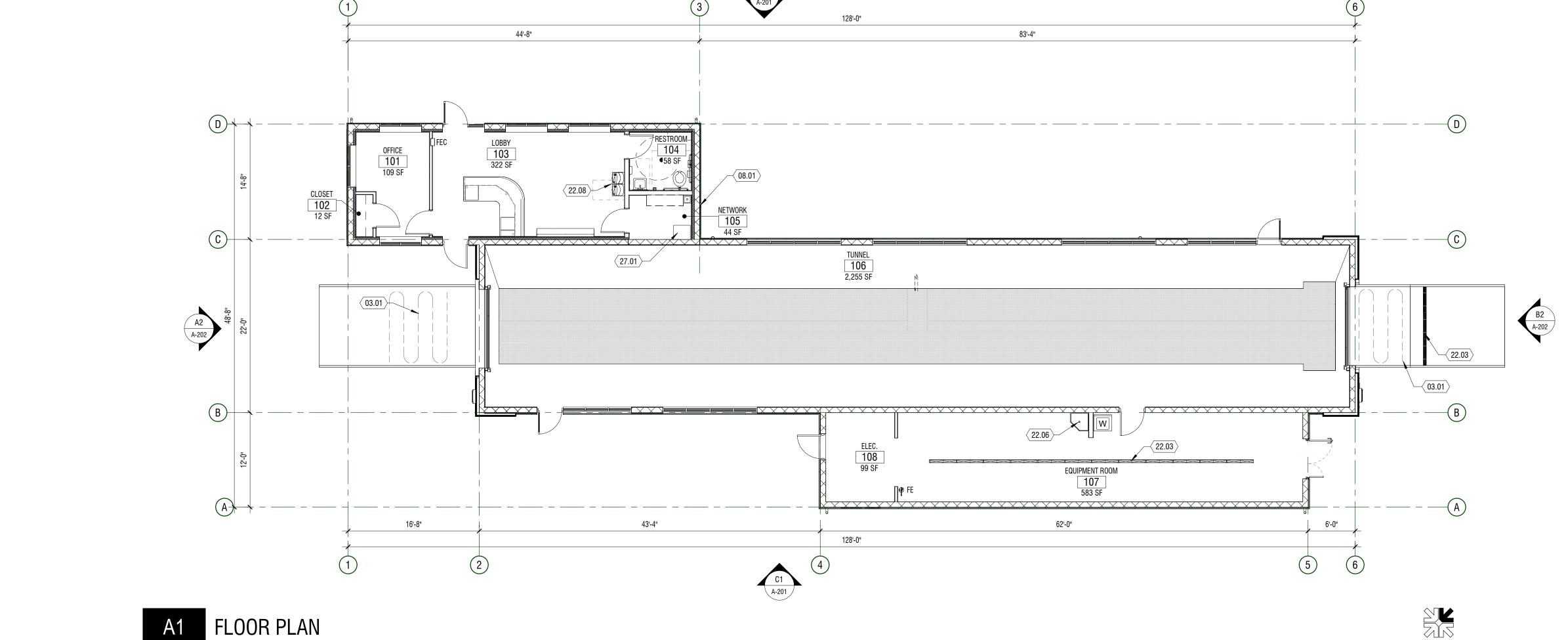
GENERAL NOTES

OR OCCUR IN THE DOCUMENT SET.

OF THE ARCHITECT.

- SLOPE ALL SETTING BEDS TO FLOOR DRAINS U.N.O.
- EXTEND ALL WALLS SURROUNDING AN OPEN CEILING AREA TO DECK
- HOLLOW METAL FRAME AND ALUMINUM WINDOW TYPES
 ARE SHOWN ON SHEET A-611. DIMENSIONS TO FRAMES WILL BE TO OUTSIDE EDGE OF FRAME.
- SEE FINISH PLANS FOR SIGNAGE LOCATION, SIGNAGE SYMBOL
- SEE SHEET G-003 FOR ALL FIRE WALLS, SMOKE WALLS, WALLS TO CEILING LEVEL, SOUND WALLS
- FE = FIRE EXTINGUISHER ON WALL HOOK
- FEC = FIRE EXTINGUISHER IN SEMI-RECESSED CABINET
- ZI/Y-123 INDICATES INTERIOR ROOM ELEVATIONS ON SHEET REFERENCED
- SEE SITE PLANS FOR EXTERIOR STAIRS, RAILING AND RAMP DETAILS
- ROLLER SHADES PER FINISH PLANS
- WALL TYPES SHOWN AS WWW ARE SHOWN ON SHEET A-611. FOR OTHER WALLS SEE BUILDING AND WALL SECTIONS. FOR STANDARD STEEL STUD DETAILS SEE A-512 & A-513

MARK	DESCRIPTION
03.01	HEATED CONCRETE SLAB (10' LONG) - SEE MECHANICAL DRAWINGS
08.01	8"x12" INSULATED ACCESS PANEL, 4" ABOVE BOTTOM OF WALL. SEE DETAIL C1/A-532
22.03	TRENCH DRAIN - SEE PLUMBING
22.06	SERVICE SINK - SEE PLUMBING
22.08	DRINKING FOUNTAIN - SEE PLUMBING
27.01	LOCATION OF SERVER RACK



WERE PREPARED OR APPROVED BY ME, AND THAT I AM A DULY LICENSED ARCHITECT UNDER THE LAWS OF THE STATE OF MARYLAND. LIC.: 17606 EXP.: 02/03/2026

FLOOR PLAN

CHECKED BY: ISSUED:

I CERTIFY THAT THESE DOCUMENTS WERE PREPARED OR APPROVED BY ME, AND THAT I AM A DULY LICENSED ARCHITECT UNDER THE LAWS OF THE STATE OF MARYLAND.

ELEVATIONS -

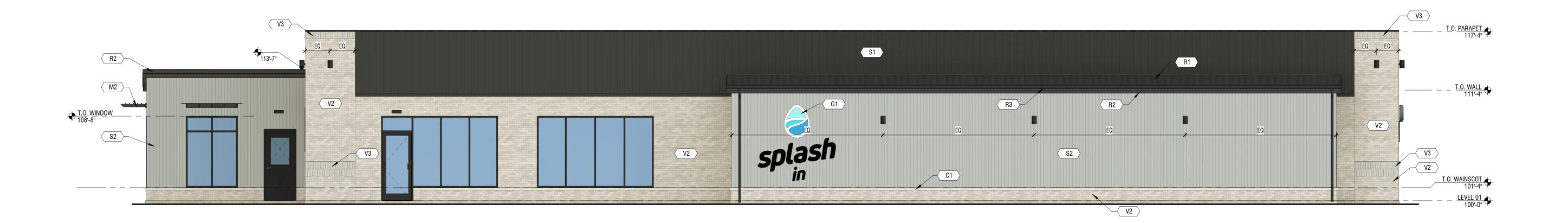
BUILDING

SIGNAGE - SEE SIGNAGE DRAWINGS (BY OTHERS) METAL ROOF FASCIA, COLOR: BLACK STANDARD SIZE THIN BRICK VENEER (RUNNING COURSE), MCNEAR BRICK & BLOCK, STANDARD SERIES, DIRECTIONAL SIGNAGE - SEE SIGNAGE DRAWINGS (BY OTHERS) MODULAR, GENOVA, (PAINTED WHITE) MOTOR: WORKRITE #2223, TYPE S MORTOR ROOF GUTTERS & DOWNSPOUTS, COLOR: BLACK STANDARD SIZE THIN BRICK VENEER (SOLDIER COURSE), MCNEAR BRICK & BLOCK, STANDARD SERIES, PREFINISHED METAL PARAPET CAP, COLOR: BLACK HARDIE BOARD & BATTEN SIDING, SMOOTH. COLLECTION: THE DREAM COLLECTION. COLOR: (BLACK) TO BE MODULAR, GENOVA, (PAINTED WHITE) MOTOR: WORKRITE #2223, TYPE S MORTOR TRELLIS - POWDER COATED: BLACK SELECTED BY ARCHITECT/OWNER 3/4" CORRUGATED METAL PANEL, FINISH: GALVALUME

DESCRIPTION

HARDIE TRIM, SMOOTH. MATCH FINISH OF S1

METAL J-TRIM. MATCH FINISH OF S2





EXTERIOR FINISH MATERIALS

HARDIE TRIM, SMOOTH. MATCH FINISH OF S1

DESCRIPTION

PRECAST CONCRET SILL

(#) MARK



ELEVATION

DESCRIPTION

MECHANICAL LOUVER - PAINT TO MATCH WALL FINISH

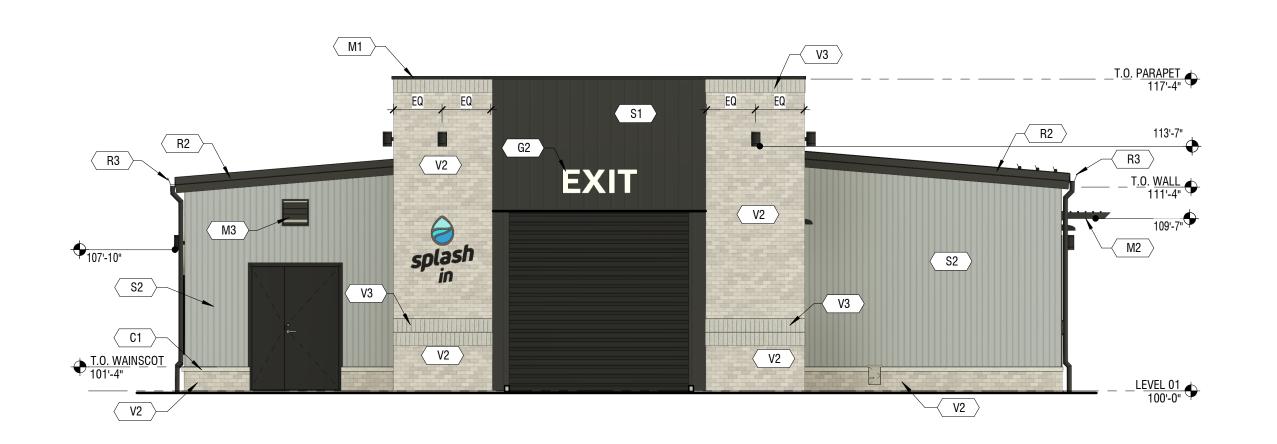
STANDING SEAM METAL ROOF, COLOR: BLACK

A-201

EXTERIOR FINISH MATERIALS

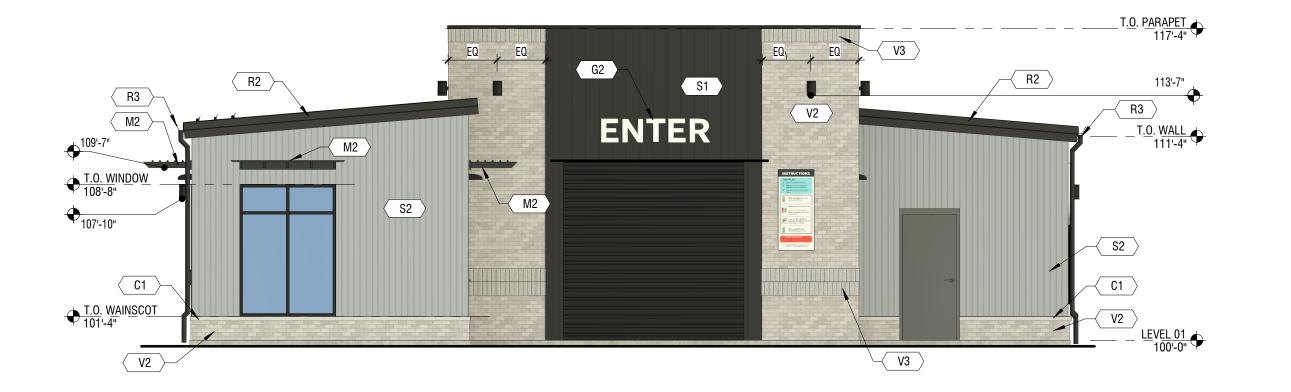
(#)			
MARK	DESCRIPTION	MARK	DESCRIPTION
		M3	MECHANICAL LOUVER - PAINT TO MATCH WALL FINISH
	HARDIE TRIM, SMOOTH. MATCH FINISH OF S1	R1	STANDING SEAM METAL ROOF, COLOR: BLACK
C1	PRECAST CONCRET SILL	R2	METAL ROOF FASCIA, COLOR: BLACK
G1	SIGNAGE - SEE SIGNAGE DRAWINGS (BY OTHERS)	R3	ROOF GUTTERS & DOWNSPOUTS, COLOR: BLACK
G2	DIRECTIONAL SIGNAGE - SEE SIGNAGE DRAWINGS (BY OTHERS)	S1	HARDIE BOARD & BATTEN SIDING, SMOOTH. COLLECTION: THE DREAM COLLECTION. COLOR: (BLACK) TO BE
M1	PREFINISHED METAL PARAPET CAP, COLOR: BLACK		SELECTED BY ARCHITECT/OWNER
M2	TRELLIS - POWDER COATED: BLACK		3/4" CORRUGATED METAL PANEL. FINISH: GALVALUME

MARK	DESCRIPTION			
T1	HARDIE TRIM, SMOOTH. MATCH FINISH OF S1			
T2	METAL J-TRIM. MATCH FINISH OF S2			
V2	STANDARD SIZE THIN BRICK VENEER (RUNNING COURSE), MCNEAR BRICK & BLOCK, STANDARD SERIES, MODULAR, GENOVA, (PAINTED WHITE) MOTOR: WORKRITE #2223, TYPE S MORTOR			
V3	STANDARD SIZE THIN BRICK VENEER (SOLDIER COURSE), MCNEAR BRICK & BLOCK, STANDARD SERIES, MODULAR, GENOVA, (PAINTED WHITE) MOTOR: WORKRITE #2223, TYPE S MORTOR			



B2 ELEVATION

3/16" = 1'-0" EAST



A2 ELEVATION

3/16" = 1'-0" WEST

SPLASH IN CAR WASH #2139 LEONARDTOWN 40874 POINT LOOKOUT ROAD

MARK: DATE: DESCRIPTION:

PROJECT #: 423166

DRAWN BY: KL

CHECKED BY: RL

ISSUED:

OF MARILIAN ANNE TO THE MAYNE THE MAYNE TO T

DATE: 11.2

RYAN W. LEMON, AIA

I CERTIFY THAT THESE DOCUMENTS WERE PREPARED OR APPROVED BY ME, AND THAT I AM A DULY LICENSED ARCHITECT UNDER THE LAWS OF THE STATE OF MARYLAND. LIC.: 17606 EXP.:

ELEVATIONS -

BUILDING
A-202

3